Native Education State Profiles **Washington**



Report Summary

The Every Student Succeeds Act (ESSA) provides tribes and states an important opportunity to advance tribal sovereignty and create positive and inclusive learning environments for Native students. Schools and Native communities must collaborate to ensure students are college, career, and community ready. As the only national organization advocating for improved educational opportunities for Native students, the National Indian Education Association (NIEA) supports and builds partnerships between Native and allied stakeholders that provide opportunities for Native students to thrive in the classroom and beyond. This state profile is available to NIEA membership, tribal leadership, educators, and allies to provide important information and highlight available resources that may be of assistance in advocacy work.

Where Do Native Students Attend School?^c





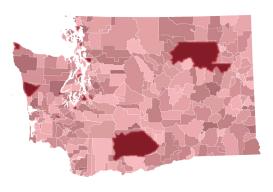
CHARTER 47

BIE FUNDED

students

Washington School Districts

students



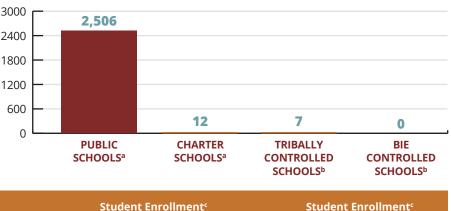
American Indian reservations and communities

State Leadership

Jay Inslee	Appoints 7 of 16 members of the
Governor	State Board of Education.
Chris Reykdal	The Superintendent of Public
Chief State School Officer	Instruction is elected.
Jon Claymore	The Office of Native Education is
Office of Little Education,	advises schools about the needs of
Executive Director	Native students.
Anna Armstrong Washington State Indian Education Association, Chairperson	WSIEA is the primary state organization for advocacy on Native education issues.

District Snapshot

Number of School Districts: 320^a



Student Enrollment ^c		Student Enrollment ^c			
Native	14,334	1.3%			
Total	1,087,665	100%			

Federally Recognized Tribes

- Confederated Tribes and Bands of the Yakama Nation
- Confederated Tribes of the Chehalis Reservation
- Confederated Tribes of the Colville Reservation
- Cowlitz Indian Tribe
- Hoh Indian Tribe
- Jamestown S'Klallam Tribe
- Kalispel Tribe of Indians
- Lower Elwha Klallam Tribe
- Lummi Nation

- Makah Tribe
- Muckleshoot Indian
- TribeNisqually Indian Tribe
- Nooksack Indian Tribe
- Port Gamble S'Klallam Tribe
- Puyallup Tribe
- of Indians
- Quileute Tribe
 Quinault Indian Nation
- Samish Indian Nation
- Sauk-Suiattle Indian TribeShoalwater Bay Indian Tribe

- Skokomish Indian Tribe
- Snoqualmie Tribe
- Spokane Tribe of Indians
- Skokomish Tribe
- Squaxin Island Tribe
- Stillaguamish Tribe of Indians
- Suquamish Tribe
- Swinomish Indian Tribal Community
- Tulalip Tribes
- Upper Skagit Indian Tribe

Washington Native Education Legislation

2005

2013

state-tribal

compacts to allow

tribes to operate

and run schools in

tribal communities.

Washington OSPI develops and encourages school districts to adopt Native culture and history curriculum.

Washington creates

State legislators pass a law requiring tribal sovereignty curriculum to be taught within the state's public schools.

2015

2018

The Department of Education approves the Washington state plan to implement the Every Student Succeeds Act.

2020

Washington affirms the right of Native students to where tribal regalia at graduation.

2021

Washington bans Native-American themes mascots and names in public schools.

Equal Opportunities

National Statistics (%)								
	AI/AN	Black	Hispanic	White	Asian			
Attend Rural Schools ^c	24	3	2	9	1			
Students with Disabilities ^d	15	15	13	12	7			
Children in Poverty ^e	31	32	26	11	11			
Full-Time Teachers ^f	0.5	7	9	79	2			
High School Graduation Rate ^g	74	80	82	89	93			
Students with Disabilities ^d Children in Poverty ^e Full-Time Teachers ^f	24 15 31 0.5	3 15 32 7	2 13 26 9	9 12 11 79	1 7 11 2			

Washington Statistics (%)							
	AI/AN	Black	Hispanic	White	Asian		
Attend Rural Schools ^c	9	1	2	4	<0.5		
Students with Disabilities ^d	14	15	14	11	6		
Children in Poverty ^e	25	22	22	9	9		
Full-Time Teachers ^f	1	1	4	88	3		
High School Graduation Rate ^g	62	74	76	83	91		

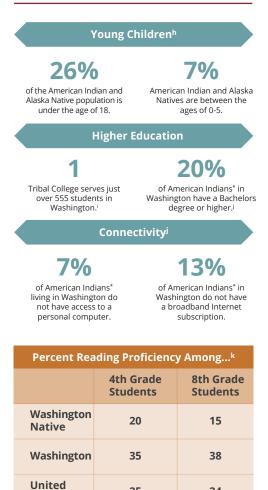
Engage

ESSA Working Groups

Find out more about how Washington is fulfilling ESSA requirements through its work on accountability, assessment, teacher quality, English learners, and school improvement.

> Website: www.k12.wa.us/ESEA/ESSA/ Phone: (360) 725-6160

Washington Student Profile



Sources

States

National Center for Education Statistics (NCES), Common Core of Data (CCD), "Local Education Agency (School District) Universe Survey", 2020-21 v.1a; "State Nonfiscal Public Elementary/Secondary Education Survey", 2020-21

35

34

- b. BIE 2022, https://www.bie.edu/schools/directory.
 c. NCES, CCD, "Public Elementary/Secondary School Universe Survey", 2020-21
- v.1a.
- v. i.a.
 d. US Census Bureau, 2020 American Community Survey (ACS), Tables B14007B, C, D, E, H, and I; US Department of Education, EDFacts Data Warehouse: "IDEA Part B Child Count and Educational Environments
- Collection," 2020-21. From file specifications 002 and 089. US Census Bureau, 2020 ACS, Tables B17001B, C, D E, H, and I. NCES, National Teacher and Principal Survey, "Public School Teacher Data
- File," 2017-18. NCES, EDFacts file 150, Data Group 695, and EDFacts file 151, Data Group 696, 2013-14 through 2018-19.
 NJS Census Bureau, 2020 ACS, Table B01001C.
- b) Cellsas Burgarated Postsecondary Education Data System, 2019, Table 312.50.
 j) US Census Bureau, 2019 ACS, Table S0201.
 k. U.S. Department of Education, Institute of Education Sciences, National
- - Center for Education Statistics, National Assessment of Educational Progress (NAEP), 2019 Reading Assessment.

* Indicates the measure included multiracial AI/ANs.