Native Education State Profiles Kansas



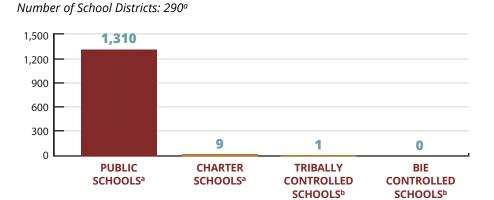
Report Summary

The Every Student Succeeds Act (ESSA) provides tribes and states an important opportunity to advance tribal sovereignty and create positive and inclusive learning environments for Native students. Schools and Native communities must collaborate to ensure students are college, career, and community ready. As the only national organization advocating for improved educational opportunities for Native students, the National Indian Education Association (NIEA) supports and builds partnerships between Native and allied stakeholders that provide opportunities for Native students to thrive in the classroom and beyond. This state profile is available to NIEA membership, tribal leadership, educators, and allies to provide important information and highlight available resources that may be of assistance in advocacy work.

State Leadership

Laura Kelly <i>Governor</i>	The Governor appoints the State Board of Education.
Randy Watson Education Commissioner	The Kansas Education Commissioner is appointed by the State Board of Education.
Bert Moore Special Education and Title Team Service, Director	The Special Education and Title Team Service Director works within the Kansas Department of Education as the Indian Education contact.
Alex Red Corn Kansas Association for Native American Education, Executive Director	KANAE is the primary state organization for advocacy on Native education issues.

District Snapshot



	Student Enrollment ^c	Student Enrollment ^c
Native	3,733	0.8%
Total	481,826	100%

Federally Recognized Tribes

- Iowa Tribe of Kansas and Nebraska
- Kansas Kickapoo Tribe
- Prairie Band Potawatomi Nation
- Sac and Fox Nation

Where Do Native Students Attend School?^c



PUBLIC

3.590

students



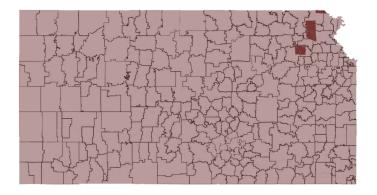
CHARTER

BIE FUNDED 25 students

76

students

Kansas School Districts



Kansas Native Education Legislation

1884

Kansas becomes home to an Indian boarding school, United States Industrial Training School, soon known as the Haskell Institute and later established as Haskell Indian Nations University.

Equal Opportunities

2	n	1	1
_	v		

Kansas opens the Native American Affairs Office under the Office of the Governor.

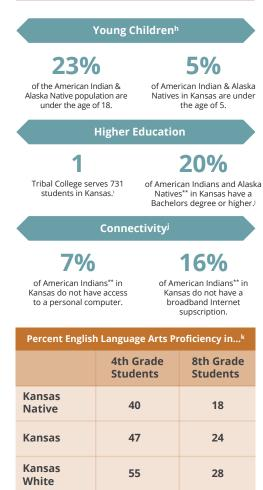
2013

The Kansas Legislature grants high school diplomas to students completing high school graduation requirements who are in the custody of federally recognized Indian tribes.

2018

The Department of Education approves Kansas state plan to implement the Every Student Succeeds Act.

Kansas Student Profile



Sources

a, National Center for Education Statistics (NCES), Common Core of Data (CCD), a. National center for Education Statistics (Orcess), common Core of Data (27) "Local Education Agency (School District) Universe Survey", 2020-21 v.1a; "State Nonfiscal Public Elementary/Secondary Education Survey", 2020-21 v.1a b. BIE 2022, https://www.bie.edu/schools/directory. c.NCES, CCD, "Public Elementary/Secondary School Universe Survey", 2020-21

v.1a.
c. NCES, CCD, "Public Elementary/Secondary School Universe Survey", 2020-21

v 1a

4.16. d. US Census Bureau, 2020 American Community Survey (ACS), Tables B14007B, C, D, E, H, and I; US Department of Education, EDFacts Data Warehouse: "IDEA Part B Child Count and Educational Environments Collection,"

2020-21. From file specifications 002 and 089. e. US Census Bureau, 2020 ACS, Tables B17001B, C, D E, H, and I. f. NCES, National Teacher and Principal Survey, "Public School Teacher Data File," 2017-18.

NCES, EDFacts file 150, Data Group 695, and EDFacts file 151, Data Group

g. NCES, EDFacts file 150, Data Group 695, and E 696, 2013-14 through 2018-19.
h. US Census Bureau, 2020 ACS, Table B01001C.

i. NCES, Integrated Postsecondary Education Data System, 2019, Table 312.50.
j. US Census Bureau, 2019 ACS, Table S0201.
k. Kansas Department of Education, Longitudinal Performance Levels

2019-2020, https://ksreportcard.ksde.org/assessment_results.aspx? org_no=State&rptType=3.

* Indicates too few respondents for statistical significance. **Indicates the measure includes multiracial AI/ANs

National Statistics (%)							
	AI/AN	Black	Hispanic	White	Asian		
Attend Rural Schools ^c	24	3	2	9	1		
Students with Disabilities ^d	15	15	13	12	7		
Children in Poverty ^e	31	32	26	11	11		
Full-Time Teachers ^f	0.5	7	9	79	2		
High School Graduation Rate ^g	74	80	82	89	93		

Kansas Statistics (%)						
	AI/AN	Black	Hispanic	White	Asian	
Attend Rural Schools ^c	21	2	8	18	2	
Students with Disabilities ^d	16	20	14	13	7	
Children in Poverty ^e	21	33	22	9	16	
Full-Time Teachers ^f	*	3	3	90	*	
High School Graduation Rate ^g	76	80	83	89	94	

Engage

ESSA Working Groups

Find out more about how Kansas is fulfilling ESSA requirements through its work on accountability, assessment, teacher quality, English learner, and school improvement.

Website: www.ksde.org/Agency/Division-of-Learning-Services/ Special-Education-and-Title-Services/Every-Student-Succeeds-Act-ESSA

Phone: (785) 296-7454

