## Native Education State Profiles

# **Florida**



## **Report Summary**

The Every Student Succeeds Act (ESSA) provides tribes and states an important opportunity to advance tribal sovereignty and create positive and inclusive learning environments for Native students. Schools and Native communities must collaborate to ensure students are college, career, and community ready. As the only national organization advocating for improved educational opportunities for Native students, the National Indian Education Association (NIEA) supports and builds partnerships between Native and allied stakeholders that provide opportunities for Native students to thrive in the classroom and beyond. This state profile is available to NIEA membership, tribal leadership, educators, and allies to provide important information and highlight available resources that may be of assistance in advocacy work.

#### Where Do Native Students Attend School?d









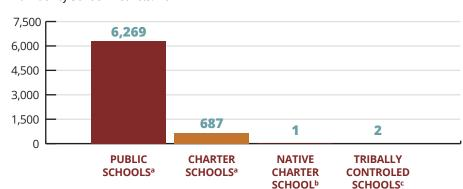


#### State Leadership

Ron DeSantis Governor	Appoints members of the State Board of Education.
Manny Diaz Chief State School Officer	The Commissioner of Education is confirmed by the State Board of Education.
Cindy Huffman Bureau of Standards and Instructional Support, Director	The Director of Standards is appointed by the Commissioner of Education and serves as the primary contact for Native Education.

### **District Snapshot**

Number of School Districts: 76a



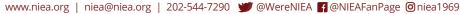
	Student Enrollment <sup>d</sup>	Student Enrollment <sup>d</sup>
Native	7,497	0.3%
Total	2,791,963	100%

## Florida School Districts



## Federally Recognized Tribes

- Miccosukee Tribe of Indians
- · Seminole Tribe of Florida



### Florida State Native Education Legislation

1982

Florida establishes the Seminole and Miccosukee Indian Scholarships to support Native post-secondary education. 1993

Legislators confirm the power of tribes to govern education for tribal members and contract with school districts.

1996

Florida establishes the Minority Teacher Scholarship Fund to encourage minority students to become educators.

2015

The Miccosukee Tribe receives a waiver from the federal government to define average yearly progress under NCLB.

2016

Florida begins to develop a state plan to mplement the **Every Student Succeeds** Act within the state.

#### **Equal Opportunities**

National Statistics (%)					
	AI/AN	Black	Hispanic	White	Asian
Attend Rural Schools <sup>d</sup>	24	3	2	9	1
Students with Disabilities <sup>e</sup>	15	15	13	12	7
Children in Poverty <sup>f</sup>	31	32	26	11	11
Full-Time Teachers <sup>g</sup>	0.5	7	9	79	2
High School Graduation Rateh	74	80	82	89	93

Florida Statistics (%)					
	AI/AN	Black	Hispanic	White	Asian
Attend Rural Schools <sup>d</sup>	4	1	<0.5	3	<0.5
Students with Disabilities <sup>e</sup>	12	14	13	11	6
Children in Poverty <sup>f</sup>	19	30	22	12	12
Full-Time Teachers <sup>i</sup>	0.3	19	20	58	1
High School Graduation Rateh	78	82	86	90	96

## Engage

#### **ESSA Working Groups**



Find out more about how Florida is fulfilling ESSA requirements through its work on accountability, assessment, teacher quality, English learners, and school improvement.

Website: fldoe.org/academics/essa.stml Contact: ESSA@fldoe.org



#### Florida Student Profile

#### Young Children<sup>j</sup>

of the American Indian and Alaska Native population is under the age of 18.

of American Indian and Alaska Natives in Florida are between the ages of 0-5.

#### **Higher Education**

Tribal Colleges serve Native students in Florida.k

of American Indians\*\* in Florida have a Bachelors degree or higher.

#### Connectivity<sup>l</sup>

of American Indians\*\* in Florida do not have access to a personal computer.

of American Indians\*\* in Florida do not have access to a broadband Internet subscription.

Percent of Students Proficent in <sup>m</sup>			
	English Language Arts	Mathematics	
Florida Native	25	21	
Florida	29	24	
Florida White	37	34	

#### Sources

- a. National Center for Education Statistics (NCES), Common Core of Data (CCD),
- "Local Education Agency (School District) Universe Survey", 2020-21 v.1a;
  "State Nonfiscal Public Elementary/Secondary Education Survey", 2020-21 v.1a. b. Prescott, Joy. 2018. "Rekindling the Heritage of an Unconquered Indian Tribe." National Alliance for Public Charter Schools, https://www.publiccharters.org/
- latest-news/2018/11/26/rekindling-heritage-unconquered-indian-tribe.
  c. BIE 2022, https://www.bie.edu/schools/directory.
  d. NCES, CCD, "Public Elementary/Secondary School Universe Survey", 2020-21
- v. Id. . US Census Bureau, 2020 American Community Survey (ACS), Tables B14007B, C, D, E, H, and I; US Department of Education, EDFacts Data Warehouse: "IDEA Part B Child Count and Educational Environments Collection," 2020-21. From file specifications 002 and 089.

  f. US Census Bureau, 2020 ACS, Tables B17001B, C, D E, H, and I.

  g. NCES, National Teacher and Principal Survey, "Public School Teacher Data

- h. NCES, EDFacts file 150, Data Group 695, and EDFacts file 151, Data Group 696, 2013-14 through 2018-19.
  Florida Department of Education, Staff in Florida's Public Schools, 2022,
- https://www.fldoe.org/accountability/data-sys/edu-info-accountability-services/pk-12-public-school-data-pubs-reports/staff.stml.

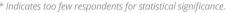
  j. US Census Bureau, 2020 ACS, Table B01001C.

- k. NCES, Integrated Postsecondary Education Data System, 2019, Table 312.50.

  I. US Census Bureau, 2019 ACS, Table S0201.

  II. Florida Department of Education, 2020-2021 Florida Report Card, https://edudata.fldoe.org/ReportCards/Schools.html?school=0000&district=00.





\*\*Indicates the measure includes multiracial Al/ANs.